MORAY 2026: a plan for the future

Target charts, outcomes and future monitoring plans



The following pages of charts are the result of a mapping exercise to show what's being done to address targets in the 10-year plan and is our final report on progress made against Moray 2026. It indicates where targets are outstanding and will aid discussion as to these being included as a Local Outcomes Improvement Plan (LOIP) priority and part of the revised plan Moray 2027.

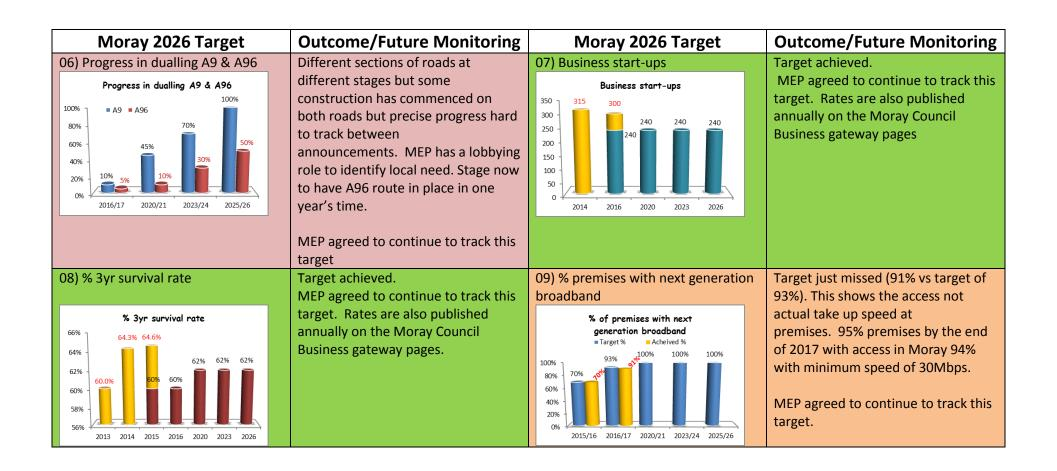
The charts will also assist the Community Planning Board in their scrutiny role of performance of partners in any one area.

Contents

Community Planning Board	Page 3
Moray Economic Partnership	Page 3
Health and Social Care Partnership	Page 5
Employability Moray	Page 6
Children and Young People's Partnership	Page 8
Public Protection Partnership	Page 9
Sustainability and Communities Partnership	Page 11

"MORAY 2026: A PLAN FOR THE FUTURE" TARGET CHARTS – OUTCOMES AND FUTURE MONITORING PLANS





Moray 2026 Target Outcome/Future Monitoring Moray 2026 Target Outcome/Future Monitoring Health & Social Care Partnership 10) Rate per 1000 people aged 65+ Target achieved. 11) Rate per 1000 people aged 65+ Target achieved. Currently being carried forward as a who receive intensive care (10+hrs) A similar measure is now being who are in permanent care reported to Moray IJB quarterly (as local management indicator. at home part of a suite of 32 national Rate per 1000 people aged 65+ who Rate per 1000 people aged 65+ who receive intensive care (10+hrs) at home indicators): are in permanent care "Percentage of adults with intensive care 30.0 25 needs receiving care at home" 25.0 20 20.0 15.0 10.0 5.0 2015/16 2018/19 2022/23 2025/26 2018/19 2022/23 12) % people receiving care & 13) % people receiving care & Target achieved. Target achieved. support who report feeling safe Currently being carried forward as a support who report having more A similar measure is being reported things to do to Moray IJB quarterly (as part of a local management indicator. Under suite of 32 national indicators): review for consideration as Moray % people receiving care & support % people receiving care & support "Percentage of adults supported at home IJB performance measure who report feeling safe who report having more things to do who agreed that they are supported to live as 100% independently as possible" 95% 95% 90% 90% 85% 85% 80% 80% 75% 75% 2015/16 2018/19 2022/23 2018/19 2022/23 2025/26 2015/16 14) % carers who feel supported and Target achieved. 15) % adults who are obese Target data last reported 2012/14, capable to continue their role as Reported to Moray IJB quarterly (as which indicates that adult obesity in part of a suite of 32 national Moray is rising in line with forecast carer % carers who feel supported and indicators): expectations. % adults who are obese capable to continue their role as carer "Total combined % carers who feel supported Will be included in Moray 2027: LOIP 40% to continue in their caring role" 35% **Raising Aspirations** 100% (28%)30% 95% 25% 20% 85% 15% 80% 10% 75% 70% 2012/13 2012/14 2016/17 2020/21 2025/26

2015/16

2018/19

2022/23

Moray 2026 Target 16) % Adults who smoke

16) % Adults who smoke % adults who smoke ScotPHO data - reported ScotPHO data - target 14.7% 11.9% 9% 2015/16 2016/17 2020/21 2025/26

Outcome/Future Monitoring

Target not achieved.
Carried forward as a Moray IJB Local

Indicator:

"Smoking cessation in 40% most deprived after 12 weeks"

Moray 2026 Target



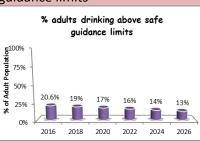
Outcome/Future Monitoring

No target or data is available for monitoring the mental health and wellbeing measure.

Carried forward into Moray Children's Service Plan 2017-2020 (Page 47):

"Reduce assessment waiting times for Child and Adolescent Mental Health Services" and "Evaluate the impact of Mental Health Development Workers"

18) % Adults drinking above safe guidance limits

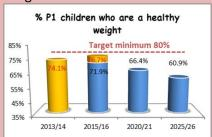


No National performance data available.

Target to be revised and cross referenced with Recovery Outcome 1, in Moray Alcohol and Drug Partnership – Delivery Plan 2018-21.

Will be included in Moray 2027: LOIP Changing our relationship with alcohol

19) % P1 children who are a healthy weight



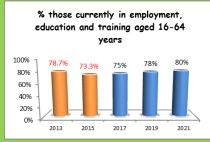
Target not achieved.

Carried forward into Moray Children's Service Plan 2017-2020 (Page 45):

"Increase % of infants and children with a healthy weight at their development reviews at 8 months, 12 months, 27 months, preschool and at routine P1 health review"

Employability Moray

20) % those currently in employment, education and training aged 16-64 years

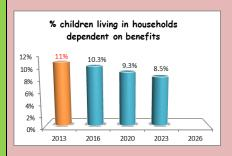


Target achieved.

Carried forward into Moray Children's Service Plan 2017-2020 (Page 39):

"Increase in the % of 16-19 year olds in education, employment or training"

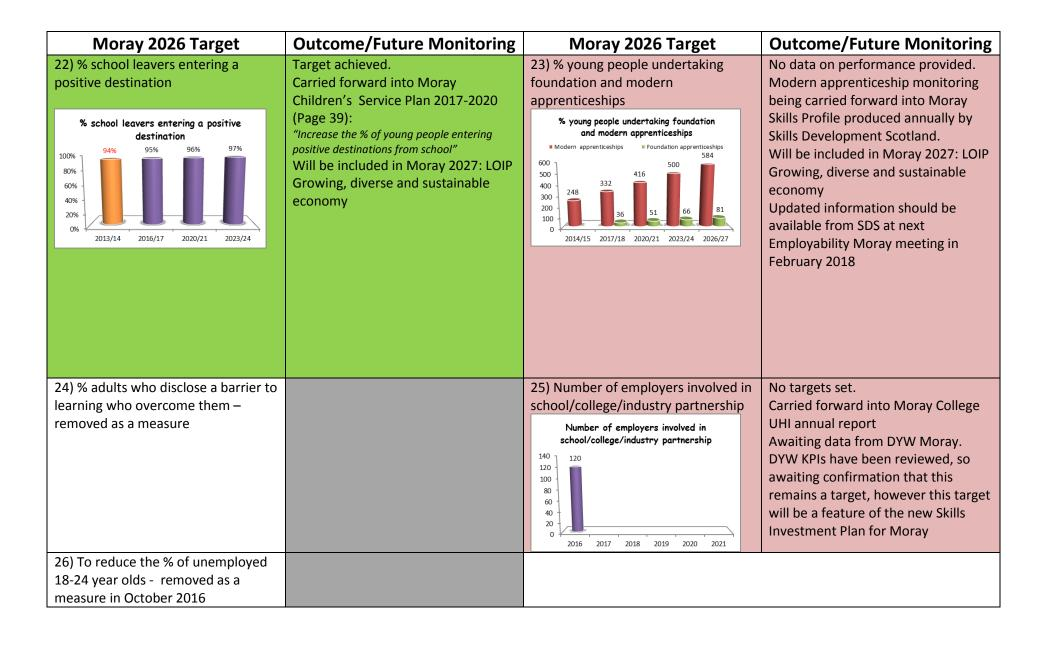
21) % children living in households dependent on benefits



No recent data on performance provided.

Used for the analysis of poverty in Moray to assist with the development of a Moray Poverty Strategy:

"% of children in low income families"
Will be subsumed into our future child
poverty work within Children's Services
Planning in line with Child Poverty Bill targets
which are being set



Moray 2026 Target Outcome/Future Monitoring Moray 2026 Target Outcome/Future Monitoring Children and Young People's Partnership 27) % Moray children reaching No targets set. 28) % Moray children reaching No targets set. expected developmental milestones Carried forward into Moray Carried forward into Moray expected developmental milestones Children's Service Plan 2017-2020 by 27-30 month Children's Service Plan 2017-2020 by start of Primary School (Page 40): (Page 44): % Moray children reaching expected % Moray children reaching expected development milestones by start of developmenal milestones by 27-30 months "By 2020 at least 85% of children in each "By 2020 at least 85% of children in each primary school SIMD quintile of the CPP will have no SIMD quintile will have successfully achieved 100% 100% developmental concerns identified at the time early level literacy, numeracy and are 80% 80% of their 27-30 months child health review" progressing well in health and wellbeing by 60% 60% Will be included in Moray 2027: LOIP end of Primary 1" 40% Building a better future for our 20% children & young people in Moray 2020/21 2023/24 2016/17 2020/21 29) % Moray children reaching No targets set. 30) Looked After Children No recent performance data expected developmental milestones Carried forward into Moray provided. Carried forward into Moray Children's Service Plan 2017-2020 and learning outcomes by P4 Children's Service Plan 2017-2020 (Page 44): % Moray children reaching expected Aged 44 Looked After Children developmental milestones and learning "By 2020 at least 85% of children in each Aged 0-3 (Page 40): outcomes by P4 250 SIMD quintile will have successfully achieved "Increase in the number of looked after 100% 200 early level literacy, numeracy and are children who enter education, employment or 80% progressing well in health and wellbeing by 150 training following school" and "Increase in 60% end of Primary 4" 100 the number of looked after children who 40% 50 remain in employment, training, education 1 20% year after leaving school" 2013 2016 2020 2023 2020/21 2023/24 2025/26 2016/17 No recent performance data 32) % school leavers achieving level 4 31) % of all children referred to Target achieved. Children's Reporter who are referred provided. in Literacy Carried forward into Moray Measure not being taken forward. on "Care & Protection" Children's Service Plan 2017-2020 % school leavers achieving level 4 in literacy (Page 42): % of all children referred to Children's Reporter who are referred on "Care & "% school leavers achieving level 4 in literacy" 100% Protection" Will be included in Moray 2027: LOIP 80% 40% 35% Building a better future for our 60% 30% 40% 25% children & young people in Moray 20% 20% 15% 10% 5% 2013 2014 2015 2016 2026 2013 2016 2020 2023

Moray 2026 Target

Outcome/Future Monitoring

Target achieved.

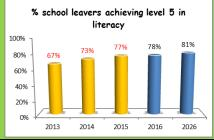
Carried forward into Moray Children's Service Plan 2017-2020 (Page 42):

"% school leavers achieving level 4 in numeracy"

Will be included in Moray 2027: LOIP Building a better future for our children & young people in Moray



34) % school leavers achieving level 5 in Literacy



Outcome/Future Monitoring

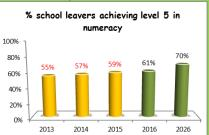
Target achieved.

Carried forward into Moray Children's Service Plan 2017-2020 (Page 42):

"% school leavers achieving level 5 in literacy"
Will be included in Moray 2027: LOIP
Building a better future for our
children & young people in Moray

35) % school leavers achieving level 5 in Numeracy

8 school leavers achieving level 5 in



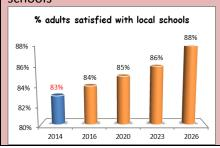
Target achieved.

Carried forward into Moray Children's Service Plan 2017-2020 (Page 42):

"% school leavers achieving level 5 in numeracy"

Will be included in Moray 2027: LOIP Building a better future for our children & young people in Moray

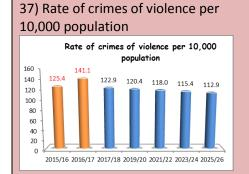
36) % adults satisfied with local schools



No recent performance data provided.

Measure not being taken forward

Public Protection Partnership

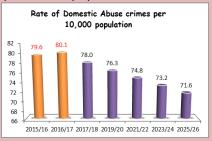


Target not met.

Carried forward into Moray Community Justice Outcomes Improvement Plan (page 21) "Incidents of violence and anti-social behaviour are reduced" Included in Police Scotland, Moray

Local Police Plan 2017-20 under the Priority - Antisocial Behaviour, Violence and Disorder

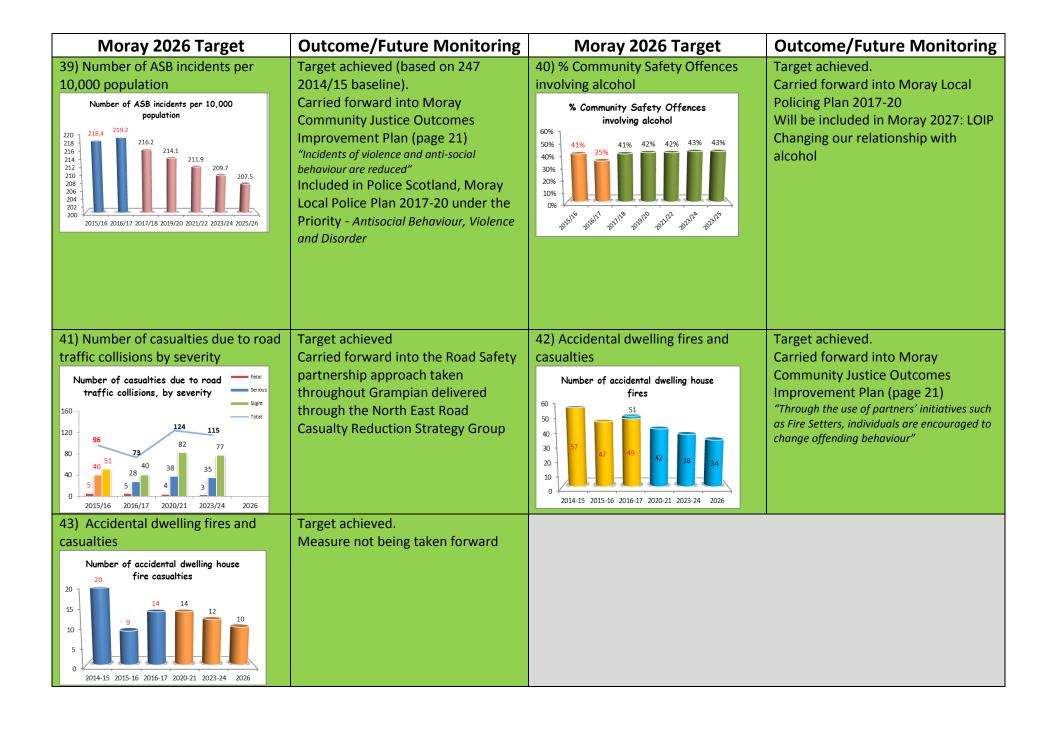
38) Rate of Domestic Abuse crimes per 10,000 population



Target not met.

Carried forward into Moray
Community Justice Outcomes
Improvement Plan (page 21)
"Perpetrators of Domestic Abuse are
supported to change their behaviour"
Will be included in Moray 2027: LOIP
Building a better future for our
Children and Young People in Moray;
and
Changing our relationship with

Changing our relationship with alcohol



Moray 2026 Target Outcome/Future Monitoring Moray 2026 Target Outcome/Future Monitoring Sustainability and Communities Partnership 44) Number of council houses to be Target achieved. 45) % council housing stock meeting Target achieved. the energy efficiency standard Reported under Moray Local Housing built Following a review of the Moray Strategy 2013-18 (Priority 4): Number of council houses to be built % council housing stock meeting the Housing Business Plan in 2016/17, "To improve the energy efficiency of housing energy efficiency standard Houses to be built by 2027 and contribute to addressing climate change, 600 the council is committed to building Completions 100% 500 and address fuel poverty" 70 council houses a year over the 80% 400 300 following 3 years. This was a council 40% only target and can be carried forward on a single agency basis 46) % council housing stock meeting 47) % households in fuel poverty Target achieved. Target not met. the Moray housing standard Reported under Moray Local Housing Reported under Moray Local Housing Strategy 2013-18 (Priority 5): Strategy 2013-18 (Priority 4): % council housing stock meeting the % households in fuel poverty Moray housing standard "Proportion of Moray Council stock passing "Number of households in Fuel Poverty" & ■ Fuel Poverty ■ Extreme Fuel Poverty 40% "Number of households in extreme Fuel 100% Scottish Housing Quality Standard" Poverty" 30% If this is to be addressed on a partnership 20% 60% basis, it should form part of the overarching 40% 10% poverty strategy to be developed within the 20% LOIP framework 2011-13 2013-15 2019-21 2022-24 2024-26 49) Overall Energy consumption 48) % waste diverted to landfill Target achieved. Target just missed. Reported to Moray Council Kw/h (000) Reported in Annual Energy Report **Development and Infrastructure** presented to Moray Council Policy % waste diverted from landfill Overall energy consumption kWh Services committee half-yearly (000)and Resources committee 100% 56,098 55,321 54,175 60,000 51,235 48.929 80% 50,000 40,000 30,000 20,000 10,000 2011/12 2015/16 2017 2020 2020/21 2023/24 2025/26